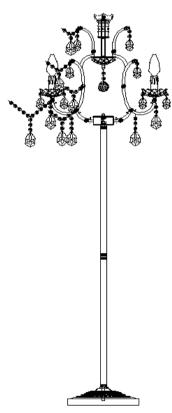


ASSEMBLY INSTRUCTIONS.

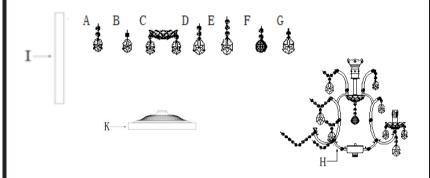
LUISA FLOOR LAMP RM-1015-17



THANK YOU FOR YOUR PURCHASE!

PARTS AND HARDWARE.

A crystal x6 B crystal x6 C dish x6 D crystal x12 E crystal x12 F crystal ball x1 G crystal x18 H frame x1 I iron pipe x2 K base x1



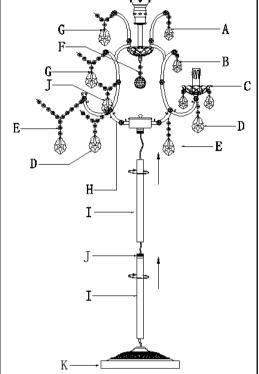
NOTES.

Thank you for purchasing this quality product! Be sure to check all packing material carefully for small part that may have come loose inside the carton during shipping.

ELECTRICAL.

This product requires working with electricity. ensure power is completely off before beginning assembly and take safety precautions to prevent electrical shock.

STEP 1.



STEP 2.