


## **ASSEMBLY INSTRUCTIONS.**

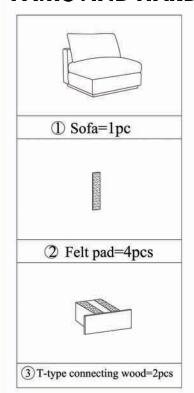
JUSTIN SLIPPER CHAIR TAUPE

RN-1103-39



THANK YOU FOR YOUR PURCHASE!

## PARTS AND HARDWARE.

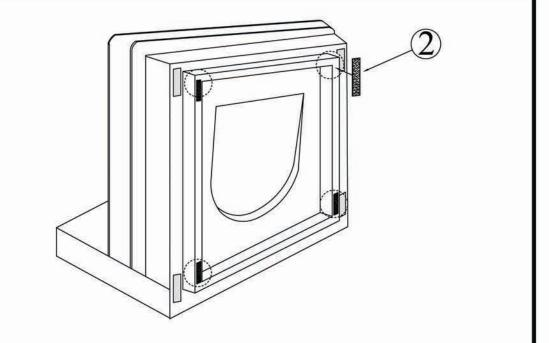


## NOTES.

Thank you for purchasing this quality product! Be sure to check all packing material careful for small part that may have come loose inside the carton during shipping.

**CAUTION:** The items heavy, assembly should be performed by two people.

STEP 1.



STEP 2.

