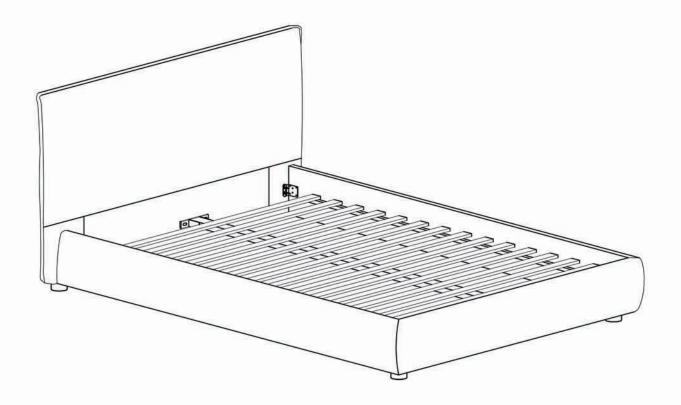


# ASSEMBLY INSTRUCTIONS.

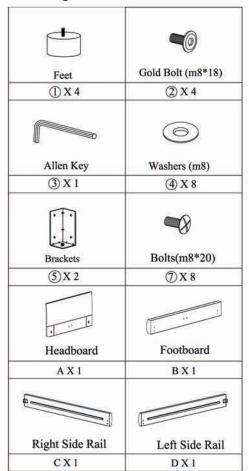
RECHARGE QUEEN BED

RN-1142-18



THANK YOU FOR YOUR PURCHASE!

#### PARTS AND HARDWARE.

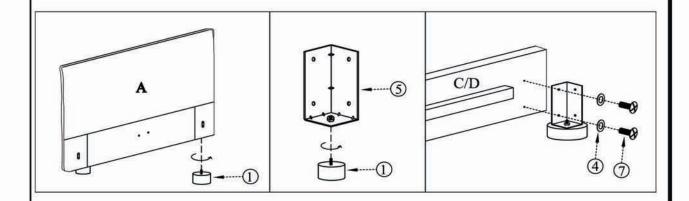


#### NOTES.

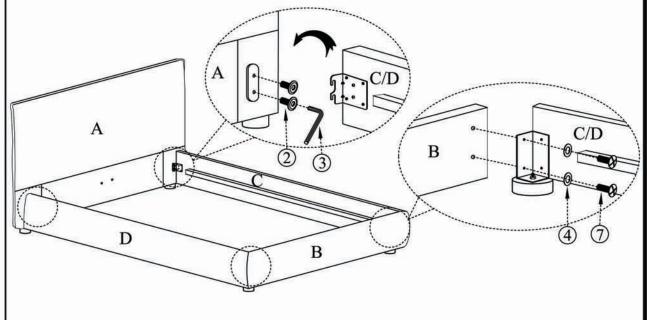
Thank you for purchasing this quality product! Be sure to check all packing material careful for small part that may have come loose inside the carton during shipping.

**CAUTION:** The item is heavy, assembly should be performed by two people.

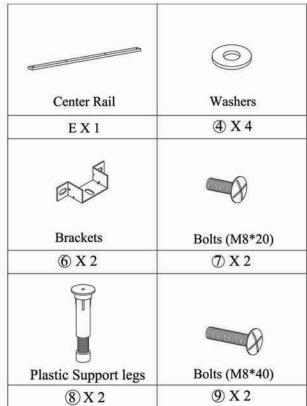
### STEP 1.



STEP 2.




#### PARTS AND HARDWARE.

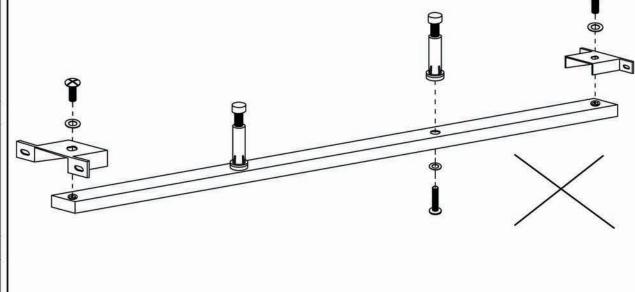


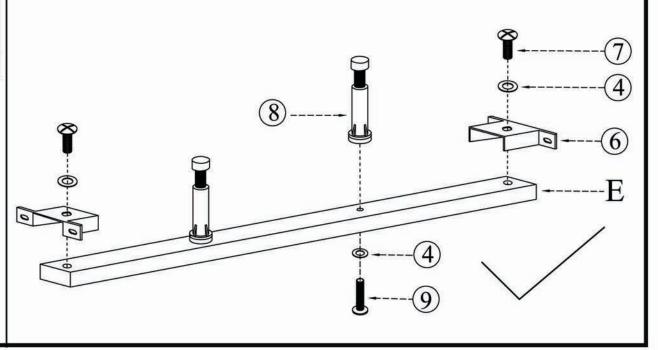
## NOTES.

Thank you for purchasing this quality product! Be sure to check all packing material careful for small part that may have come loose inside the carton during shipping.

**CAUTION:**The item is heavy, assembly should be performed by two people.

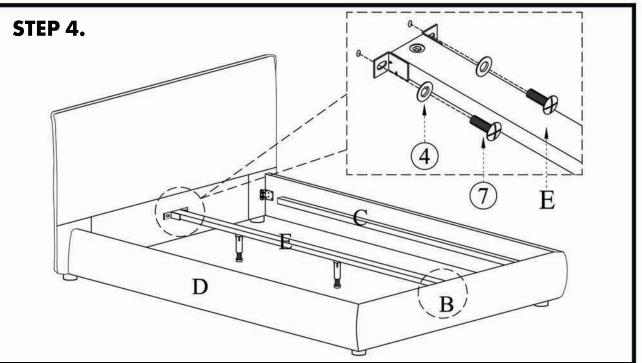






## PARTS AND HARDWARE.

| Washers       | Bolts (M8*20) |
|---------------|---------------|
| ④ X 4         | ⑦ X 4         |
|               |               |
| Screws(m8*32) | Slats         |
| ① X 42        | F X 1         |



## NOTES.

Thank you for purchasing this quality product! Be sure to check all packing material careful for small part that may have come loose inside the carton during shipping.

**CAUTION:** The item is heavy, assembly should be performed by two people.

