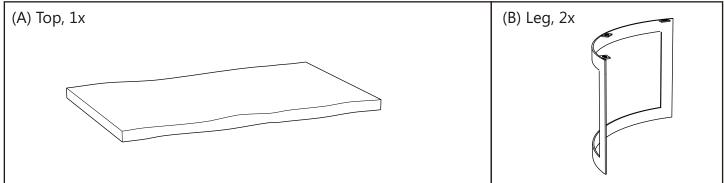
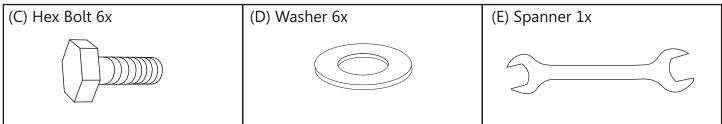
# MOE'S

BENT COFFEE TABLE SMOKED VE-1003-03 ASSEMBLY INSTRUCTIONS

# **Components:**



# Hardware and tools:

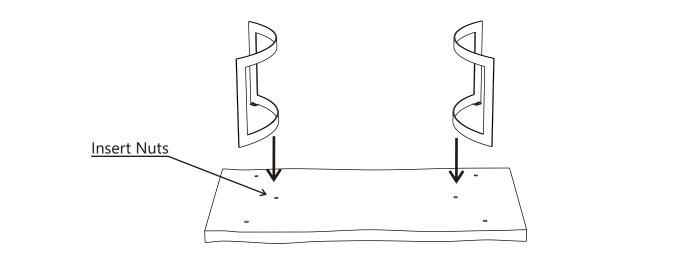


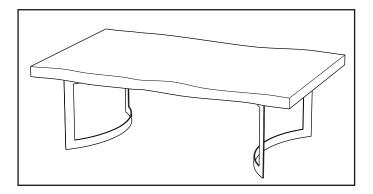
### **Before beginning:**

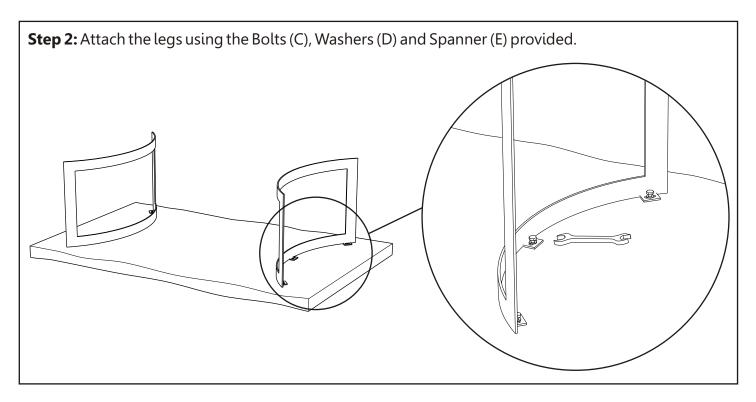
- <sup>o</sup> Unpack all parts and hardware to ensure you have all needed components for assembly.
- <sup>o</sup> Read this guide cover to cover before beginning assembly.
- <sup>o</sup> Have 2 adults on hand for assembly.
- <sup>o</sup> Assemble on a padded, non-marring surface.
- <sup>o</sup> Save all packaging until finish.

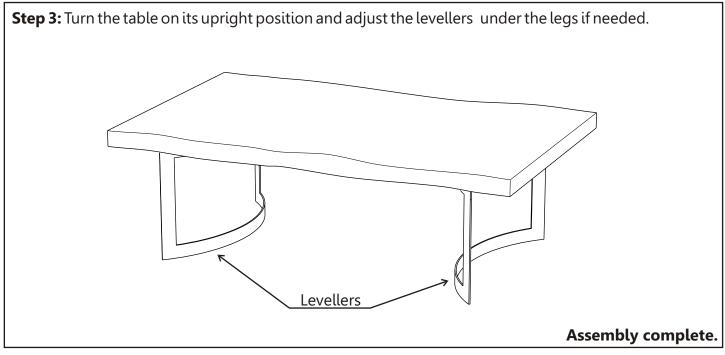
### Assembly steps

**Step 1:** Lay the Top (A) on a soft surface, with the inserted nuts facing up. Place the table Legs (B) making them match with the nuts as shown in the image.









### **Care Instructions:**

- ° Do not clean furniture with harsh clensers or polish.
- ° Do not put hot items directly on furnitue surface.
- ° Do not put furniture in direct sunlight.
- ° Not for commercial use. For residential use only.
- <sup>o</sup> Dust and pick up spills with a clean, non-colored, lint-free cloth.
- ° Stains may be removed with mild soap and damp cloth.

Thank you!