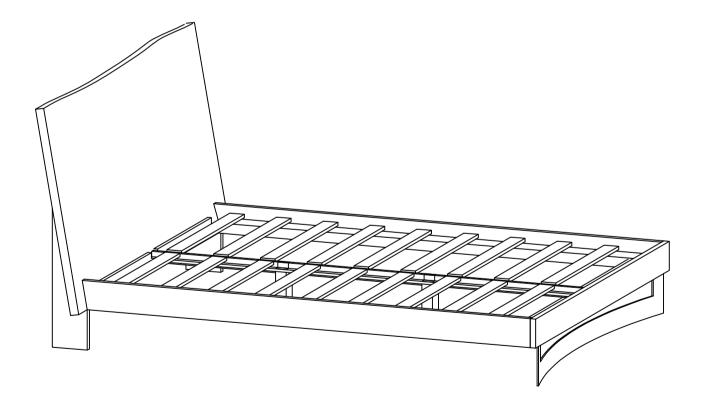


ASSEMBLY INSTRUCTIONS.

VE-1087-03



THANK YOU FOR YOUR PURCHASE!

PARTS AND HARDWARE.

PARTS LIST

NO.	DESCRIPTION	IMAGE	Q'TY
P1	Headboard		1
P2	Sides		2
Р3	Footboard		1
P4	Centre Support		1
P5	Rolling Support	ATTENTAL PARTY NAMED IN	2
P6	Leg		2

HARDWARES LIST

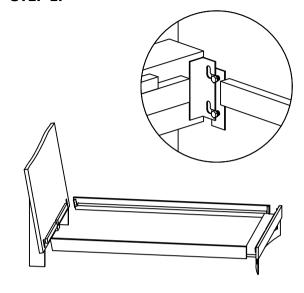
NO.	DESCRIPTION	IMAGE	Q'TY
H1	HEX BOLT	•	8
H2	SPANNER		1
НЗ	HEX BOLT		2
H4	NUT	Ø	2
H4	WASHER	<u></u>	2

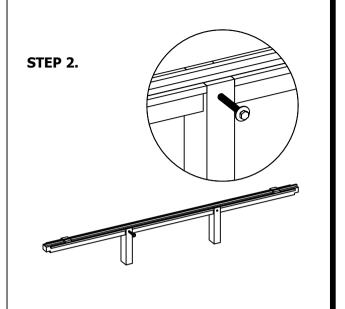
NOTES.

Thank you for purchasing this quality product! Be sure to check all packing material carefully for small part that may have come loose inside the carton during shipping.

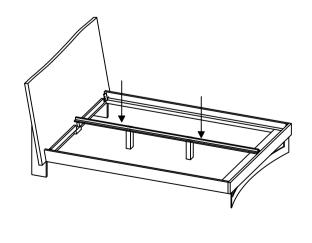
CAUTION: The item is heavy, assembly should be performed by two people.

STEP 1.





STEP 3.



STEP 3.

